2010-2011 GMT Reports for District (or Undistricted) District 120

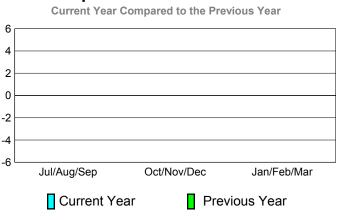


Month	New Club <u>Goal</u>	,	Actual Dropped <u>Clubs</u>	Gain/ Loss of <u>Clubs</u>	Gain/ Loss of <u>Clubs</u>
Jul/Aug/Sep	0	0	0	0	0
Oct/Nov/Dec	0	0	0	0	0
Jan/Feb/Mar	0	0	0	0	0
Totals	0	0	0	0	0


Club Results 2010-2011



Comparison of Club Gain/Loss



YTD Status Quo Clubs 2010-2011



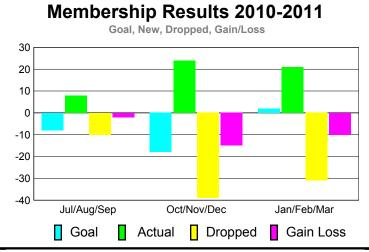
MEMBERSHIP

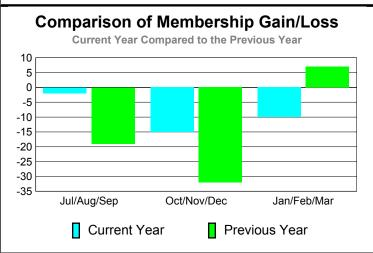
Membership Results

Membership

		201	2009-2010		
Month	Net Memb <u>Goal</u>	Actual New <u>Memb</u>	Actual Dropped <u>Memb</u>	Gain/ Loss of <u>Memb</u>	Gain/ Loss of <u>Memb</u>
Jul/Aug/Sep	-8	8	-10	-2	-19
Oct/Nov/Dec	-18	24	-39	-15	-32
Jan/Feb/Mar	2	21	-31	-10	7
Totals	-24	53	-80	-27	-44

GMT CA: 4





Gender Comparison 2010-2011

